



# AllStarLink

Presentation by

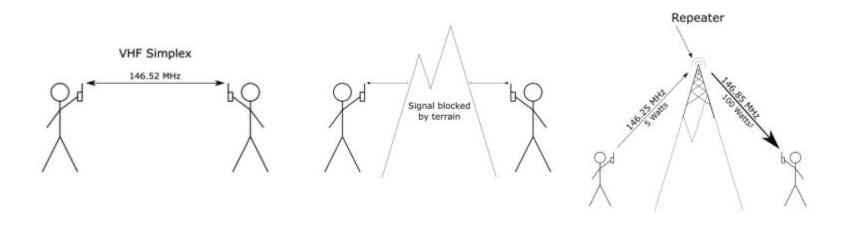
Wyatt - VE4WDZ Dan - VE4DRK Derek - VE4HAY

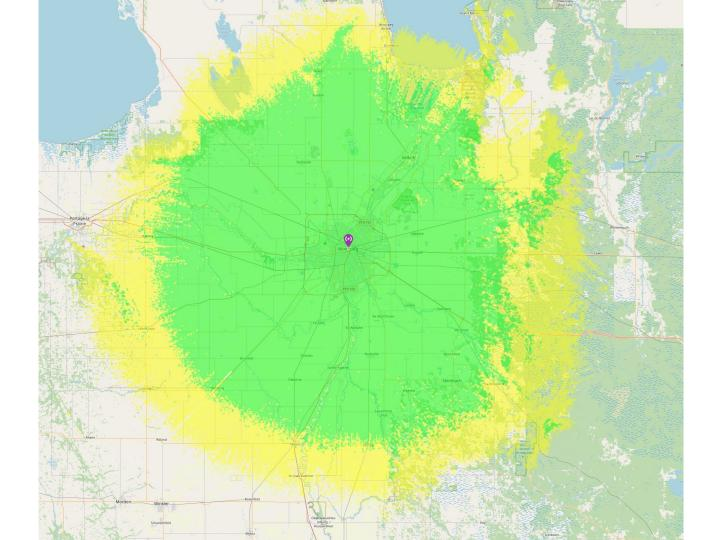
#### Introduction to VHF and UHF Radio

- VHF Radio (30MHz 300MHz) and UHF Radio (300MHz 1GHz) provides reliable line-of-sight communication.
- Moderate obstruction to the signal path such as buildings and trees does not block reception.
- Larger obstructions such as multiple buildings or differences in elevation will block signal propagation.

#### What Is A Repeater?

- A repeater is a radio transceiver capable of full-duplex operation. Signals received are retransmitted at a known frequency offset.
- By locating a repeater at a high elevation with low obstruction, stations can communicate through the repeater that would otherwise be blocked.





#### Beyond Single Repeater Coverage

Increasing repeater coverage is a problem of diminishing returns.

Getting higher than the tallest building, or building a taller tower is not usually viable.

A more effective method is to add another repeater and double your coverage area.

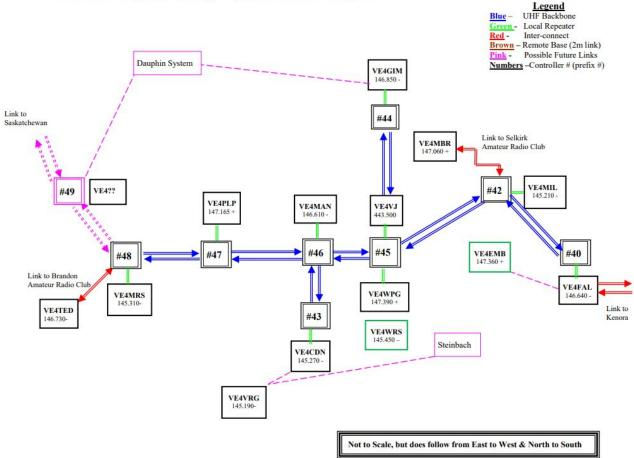
But how do we link more than one repeater together?

#### Repeater Linking In The 1980's

- The old Manitoba Repeater Society initially only had a couple of standalone repeaters.
- When the linking system finally started out, it was a Hub and Spoke system operating simplex.
- VE4VJ, on UHF was the hub, and all the VHF repeaters would connect to it on UHF.
- Typically hams did not use UHF for connection to the repeater system. Everything was on VHF.

#### Repeater Linking In The 1990's

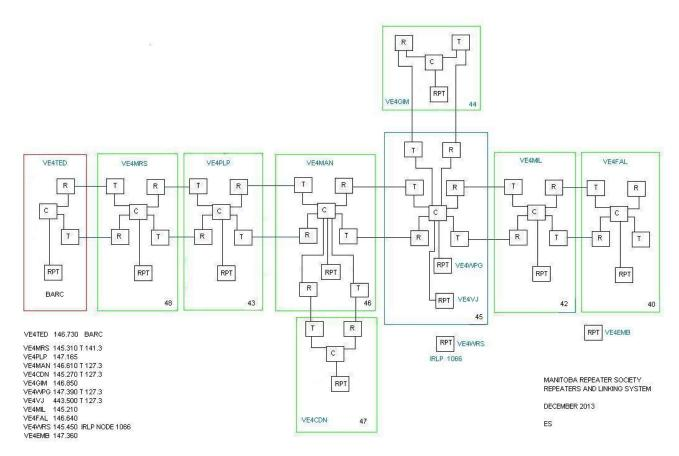
- Manitoba Repeater Society linking system was upgraded and more repeaters were linked.
- The linking system was changed from a Hub and Spoke to a backbone network of UHF links
- The the controllers were upgraded to allow for multiple ports (radios) to be connected at each repeater site.
- Repeater sites and their UHF links provided the backbone of the linking network.



Manitoba Repeater Society - System Network Diagram

# Challenges Facing The UHF Backbone System

- This backbone system worked fine until a link radio died along the backbone, which would sever the connection on either side of this failure. Each link required a separate receiver/transmitter pair.
- One end of the network could not talk to the end of the network.
- For a period of time this was acceptable until the equipment and radios that made up the backbone just became too old and unreliable.
- Next was the controllers being old and failing.
- Then tower claiming access became restricted to professionals with the associated professional fees.



ad - 2

#### Alternatives To A UHF Backbone

- By the late 2000's the commercial world was already switching away from RF linking to dedicated copper lines or internet linking.
- Many newer formats for amateur radio are available on the market, D-Star, DMR, Fusion, etc. All require proprietary hardware/encoders. None will interoperate natively with another.
- All digital ham radios use the internet to link their repeaters.

#### Modernizing Analogue Repeaters With IP Linking

- MRS (now RAM) decided to modernize the analogue repeaters with IP linking until a fully suitable new standard is adopted.
- This strategy allows all members to keep using their current radios while the repeater system is modernized to use the new links.
- Rather than replace multi-port controllers at over \$2000/site, small Single Board Computers (SBC's) running Linux and Asterisk based software are used to replace the functionality of the existing controllers, and add IP linking capability.

## Advantages Of IP Based Linking

- An IP based link has substantially less hardware required than a UHF link. An IP link eliminates the need for 2 UHF radios, a duplexer, heliax transmission line, antennas, and the professional tower climber to service it. (x2 for the other side of the link)
- IP linking and "The Internet" is the world's largest redundant backbone. Sites can have multiple redundant IP connections reducing/eliminating path failure.
- IP connections allow full remote configuration capabilities. Functions can be enabled or changed remotely.

# **Evolution Of Analogue IP Linking**

- IRLP (Internet Radio Linking Project) was the first mainstream option for linking analogue radios over the internet. It is a closed system that does not interoperate.
- Echolink followed IRLP but was more open is allowing connections.
- AllStarLink was released in the late 2010's. Based on Asterisk, open-source VoIP software. All of the connection standards are open and can be utilized by other software developers.

# Adoption of AllStarLink

- MRS (now RAM) decided to use AllStarLink to connect our repeaters over IP linking.
- Many sites now have HSMM (high-speed multi media) PTP wireless links providing IP connectivity between the repeater sites, maintained by the HSMM/VA4WAN group (now part of RAM).
- LES.net is a local ham and owns a VoIP and Internet provider in Winnipeg. LES.net provides internet uplink to the HSMM network, and hosts part the amateur IP Address space.
- Other sites have connections donated by local WISP's (Wireless ISPs)

#### The AllStar Network

- Repeater sites coordinate their connections through the AllStar registry system. A site owner has to prove their amateur radio status to register.
- Each site is assigned a unique node number that identifies it to the rest of the network.
- Nodes can connect directly to each other. When multiple nodes want to connect with each other, a hub and spoke topology is recommended.
- The number of nodes on a hub is limited only by IP bandwidth and the CPU resources of the hub servers.
- Hubs can be linked together creating an interconnected system of hubs and spokes.

#### RAM's AllStar Nodes

- RAM has 3 hub nodes running on a server hosted in a datacenter in Winnipeg.
- 478790 Manitoba Hub connects rural repeaters outside the city of Winnipeg.
- 478791 Winnipeg Hub connects repeaters within the city of Winnipeg.
- 478792 Remote Hub connects external users such as Echolink, hams with their own nodes and other AllStar hubs.
- Hubs are normally connected together, linking all the Winnipeg and rural repeaters together. Hubs can be disconnected to quickly separate the repeaters into their separate hub groups.

#### Node 478790

#### VE4MRS MBHUB: Winnipeg, Manitoba

#### Click here for the Bubble Chart

Node	Callsign	Frequency	CTCSS	Location
478791	VE4MRS	Winnipeg Hub	CSQ	MBHUB: Winnipeg, Manitoba
478792	VE4MRS	MBX HUB	CSQ	MBHUB: Winnipeg, Manitoba
503610	VE4SEL	147.060+	127.3	VE4SEL - Selkirk, Manitoba
503614	VE4MIL	145.210-	127.3	VE4MIL -Milner Ridge, Manitoba
503611	VE4EMB	147.360+	127.3	VE4EMB - Hadashville, Manitoba
503613	VE4HS	146.880	127.3	VE4HS - Bruxelles, Manitoba
			Statistic	:S
	Actual Uptime			8d 12hr 55m 11s
		Keyups		2744
		Transmit Time		9hr 30m 41s
		Timeouts		0
	(	Commands Executed		3

#### Node 478791

#### VE4MRS MBHUB: Winnipeg, Manitoba

#### Click here for the Bubble Chart

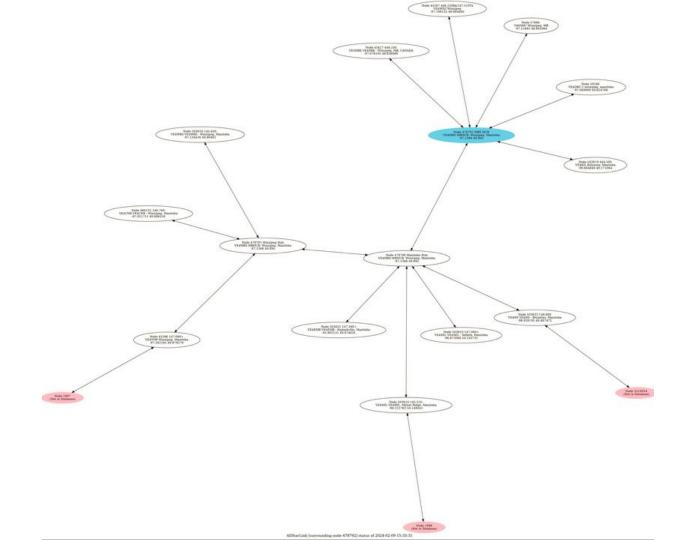
Callsign	Frequency	CTCSS	Location
VE4TMP	147.090+	127.3	Winnipeg, Manitoba
VE4MRS	Manitoba Hub	CSQ	MBHUB: Winnipeg, Manitoba
VE4CNR	146.760-	127.3	VE4CNR - Winnipeg, Manitoba
VE4WRS	145.450-	127.3	VE4WRS - Winnipeg, Manitoba
		Statistics	5
Actual Uptime			5d 19hr 56m 42s
Keyups Transmit Time Timeouts Commands Executed			1816
			6hr 22m 22s
			0
			5
	VE4TMP VE4MRS VE4CNR VE4WRS	VE4TMP 147.090+   VE4MRS Manitoba Hub   VE4CNR 146.760-   VE4WRS 145.450-   VE4WRS 145.450-   Keyups   Transmit Time   Timeouts	VE4TMP 147.090+ 127.3   VE4MRS Manitoba Hub CSQ   VE4CNR 146.760- 127.3   VE4WRS 145.450- 127.3   Statistics   Keyups   Transmit Time   Timeouts

#### Node 478792

#### VE4MRS MBHUB: Winnipeg, Manitoba

#### Click here for the Bubble Chart

Node	Callsign	Frequency	CTCSS	Location
45427	VE4DRK	446.100	127.3	VE4DRK - Winnipeg, MB, CANADA
45597	VE4WDZ	446.230Rx/147.510Tx	127.3	Winnipeg
478790	VE4MRS	Manitoba Hub	CSQ	MBHUB: Winnipeg, Manitoba
503619	VE4KIL	444.500	123.0	Killarney, Manitoba
57666	VA4SMC			Winnipeg, MB
59186	VE4DRC-2			winnipeg, manitoba
			Statistics	
		Actual Uptime		8d 12hr 56m 20s
		Keyups		2607
		Transmit Time		8hr 51m 9s
		Timeouts		0
		Commands Executed		0



# **Rural Repeaters**

- RAM currently has AllStar repeaters in Selkirk, Milner Ridge, and Hadashville, and Gimli.
- RAM is working to add IP linking and internet connectivity at other rural sites by partnering with WISPs and other local organizations. Gimli still requires an IP link.
- Where an IP link is not currently feasible, some sites are using UHF links connected to an AllStar node as a stop gap measure.
- Falcon Lake is hotlinked to Milner's AllStar node with a UHF link.
- Starbuck (VE4MAN) has an active UHF link to VE4TMP allstar node, and Morris (VE4CDN) is being worked on to use UHF links to connect to the VE4TMP node.

# **Rural Repeaters**

- RAM has invited other Manitoba repeater owners to connect their repeaters to the MB Hub.
- Brandon ARC has connected their Brandon (VE4CTY) and Buxelles (VE4HS) repeaters to the hub, with RAM providing the assistance.
- Dauphin ARC is working on connecting their downtown repeater to AllStar.
- RAM is working with Prairie Mobile to connect their Mountain Road repeater (VE4RAG) to AllStar.
- RAM is working with Bruce VE4KQ to assist with the installation of Allstar systems in Killarney VE4KIL and Austin VE4ARM

# Winnipeg Repeaters

- RAM currently has 3 AllStar repeaters in Winnipeg.
- VE4CNR West Transcona
- VE4WRS South Osborne
- VE4TMP (soon VA4STC) Sturgeon Creek
- VE4WPG/VJ on the Richardson building cannot be reliably connected to the AllStar network. Building operators are not open to any additional roof-top equipment necessary to provide a reliable IP link. RAM has no active lease agreement and could lose this site at any time.
- New sites for WPG and VJ are in progress to add UHF/VHF repeaters to the AllStar system.

#### **AllStar Controls**

- AllStar uses DTMF command codes similar to previous hardware controllers.
- DTMF codes are customizable in software. Custom commands can be made to run any software that you want to program.
- Macros can run multiple DTMF commands at once to simplify repetitive operations.

### **Basic Commands**

- \*1<node\_num> Disconnect the given node number from the node you are transmitting to.
- \*3<node\_num> Connect the node you are transmitting on to the given node number.
- \*70 Report the current connections of the node you are transmitting to.
- \*813<node\_num> Persistently connect to a given node number.
- \*4<node\_num> Start remote command session with a remote node.

#### **RAM Macro Codes**

- RAM is working on programming macros into the repeaters to return the hubs to a standard state.
- Current macros being planned
  - \*560 Disconnect the Winnipeg and Manitoba hubs but leave all associated repeaters connected to their respective hubs
  - \*561 Connect the Winnipeg and Manitoba hubs together and all repeaters that are normally connected to the hub.

#### **Additional AllStar Information**

- <u>https://allstarlink.org</u> Homepage for the AllStarLink Project
- <u>https://allstarlink.org/nodelist</u> See a full list of nodes registered with AllStar
- <u>https://stats.allstarlink.org/stats/478790</u> MB Hub Status
- <u>https://stats.allstarlink.org/stats/478791</u> WPG Hub Status
- <u>https://stats.allstarlink.org/stats/478792</u> Remote Hub Status

#### Questions?



# Radio Amateurs du Manitoba